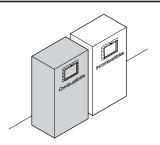
LAMP

AZ-GD231 STAINLESS STEEL SOFT CLOSING FLAP LID SYSTEM Installation instructions

Thank you for selecting our product. Before starting installation, please read this manual thoroughly to ensure correct installation. Please keep this manual at hand for future reference.

ABOUT THE PRODUCT

Damper allows silent closing of lid. Side plates for anti-pinch function.



FOR YOUR SAFE WORK AND CORRECT INSTALLATION

Meaning of symbols



Caution If not followed injury or damage may result.

- (1) The AZ-GD231 is designed to function when installed vertically as shown below. Horizontal, slanted or upside down installation will result in improper function and may lead to injury.
- To prevent the risk of the product falling and causing injury, ensure that the AZ-GD231 is securely fastened to a structure with adequate strength.
- Do not disassemble nor modify any parts other than those described in this document.
- ▲ Recommended ambient temperature range is 0 to 40 degrees centigrade.
- The closing speed of the lid may vary according to ambient temperature .If the product is stored below zero degrees, please store in room temperature for several hours before use

Parts description

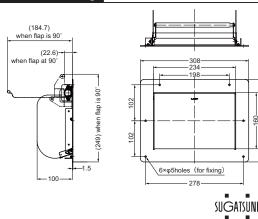
Description	Quantity
Flap lid body	1
Warning sticker	1
Cover caps	4

Tools needed for assembly

Edge tape Screws (not provided)

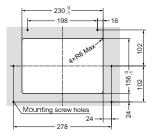
Choose the suitable length according to the material to be mounted. Recommended screw : 4mm tapping screw · · · · · 6 pcs

Dimension drawing



Cutout dimensions

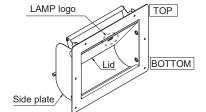
Cut out : Backside view



Installation procedure

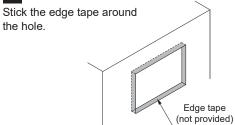
4

Make sure that the LAMP logo is at the top.



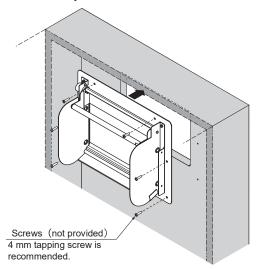
2

1



З

- $\langle 1 \rangle$ Fasten the unit with six screws.
- $\langle 2 \rangle$ Make sure that the final assembly is securely fastened.



SUGATSUNE EUROPE GmbH

Reading, UK Phone: +44 118 9272 955 E-mail:sales@sugatsune.co.uk

SUGATSUNE KOGYO CO.,LTD SUGATSUNE SHANGHAI Co., LTD Tokyo, JAPAN Phone: +86 (10) 3666 2260 E-mail:export@sugatsune.cojp Phone: +86 21 3632 1852 E-mail:lamp@sugat SUGATSUNE KOGYO (UK) LTD

E-mail:lamp@sugatsune.com.cn

Guangzhou, CHINA Phone: +86 20 6639 3552 E-mail:lamp@sugatsune.com.cn

SUGATSUNE KOGYO INDIA PRIVATE LIMITED SUGATSUNE CANADA. INC.

Düsseldorf, GERMANY Phone: +49 211 53812900 E-mail:sales@sugatsune.eu Mumbai, INDIA Phone: +91 22 28314490/91 E-mail:sales@sugatsune.in ISO9001/Japan Offices and Sugatsune America) and ISO14001(Chiba Production division and Logistics center), certified.

Cover caps

Slowly open and close the lid completely a few times in order to ensure correct operation.

Cover the holes with the provided cover caps.

Holes

6

Paste the warning sticker in a visible position to avoid any injury when using the lid.



SUGATSUNE AMERICA, INC California, USA Phone: +1 310 329 6373 E-mail:sales@sugatsune.com

Chicago, USA Phone: +1 312 461 1081 E-mail:chicagoshowroom@sugatsune.com

Phone: +15143125267 E-mail:support@sugatsupe.ca

